Location Entry Codes





As part of CIE's continual commitment to maintaining best practice in assessment, CIE has begun to use different variants of some question papers for our most popular assessments with extremely large and widespread candidature, The question papers are closely related and the relationships between them have been thoroughly established using our assessment expertise. All versions of the paper give assessment of equal standard.

The content assessed by the examination papers and the type of questions are unchanged.

This change means that for this component there are now two variant Question Papers, Mark Schemes and Principal Examiner's Reports where previously there was only one. For any individual country, it is intended that only one variant is used. This document contains both variants which will give all Centres access to even more past examination material than is usually the case.

The diagram shows the relationship between the Question Papers, Mark Schemes and Principal Examiner's Reports.

Question Paper

Introduction First variant Question Paper Second variant Question Paper

Mark Scheme

Introduction
First variant Mark Scheme
Second variant Mark Scheme

Principal Examiner's Report

Introduction
First variant Principal Examiner's Report
Second variant Principal Examiner's Report

Who can I contact for further information on these changes?

Please direct any questions about this to CIE's Customer Services team at: international@cie.org.uk



UNIVERSITY OF CAMBRIDGE INTERNATIONAL EXAMINATIONS International General Certificate of Secondary Education

CANDIDATE NAME					
CENTRE NUMBER			CANDIDATE NUMBER		

BIOLOGY 0610/03

Paper 3 Extended

October/November 2007

1 hour 15 minutes

Candidates answer on the Question Paper.

No Additional Materials are required.

READ THESE INSTRUCTIONS FIRST

Write your Centre number, Candidate number and name on all the work you hand in.

Write in dark blue or black pen.

You may use a pencil for any diagrams or graphs.

Do not use staples, paper clips, highlighters, glue or correction fluid.

DO NOT WRITE IN ANY BARCODES.

Answer all questions.

At the end of the examination, fasten all your work securely together.

The number of marks is given in brackets [] at the end of each question or part question.

For Examiner's Use		
1		
2		
3		
4		
5		
6		
Total		

P

This document consists of 15 printed pages and 1 blank page.



1 Fig. 1.1 shows a diagram of a bacterial cell.

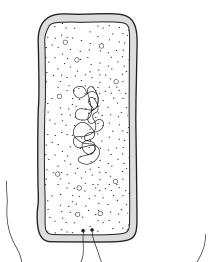


Fig. 1.1

(a)	(i)	State four structural features, present in a photosynthesising plant cell, that make different from the bacterial cell in Fig. 1.1.	it
		1.	••
		2.	
		3.	
		4	4]
	(ii)	State two structural features present in both the bacterial cell in Fig 1.1 and in a animal cell, such as a liver cell.	n
		1	
		2	21

© UCLES 2007 0610/03/O/N/07

(b)	Bacteria are examples of microorganisms.
	State two different types of food manufactured using microorganisms.
	1.
	2[2]
(c)	Many bacterial diseases can no longer be treated with antibiotics. Outline how antibiotic-resistant strains of bacteria can develop.
	[3]
(d)	Explain why bacteria, in particular, are very useful organisms in the process of genetic engineering.
	[2]
	[Total: 13]

2 Fig. 2.1 shows a reflex arc involving a finger and a muscle in the arm.

For Examiner's Use

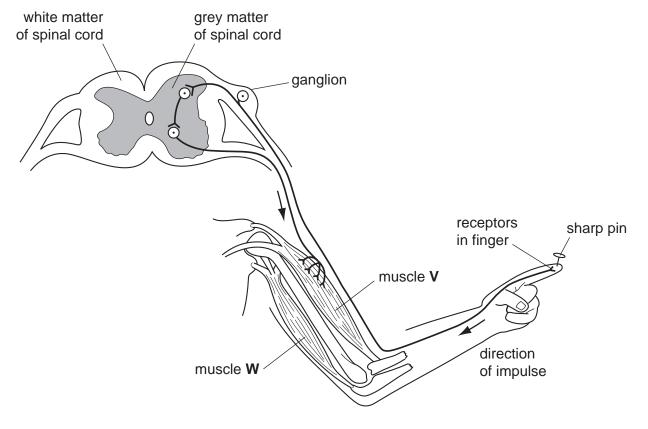


Fig. 2.1

(a)	State two	stimuli that	can be	detected	by recepto	ors in the fing	ger.
-----	-----------	--------------	--------	----------	------------	-----------------	------

ı	

2. [2]

(b) Using labels from Fig. 2.1, state the site of the cell body of

1. a sensory neurone,

2. a relay neurone. [2

(c) (i)	In what form are impulses transmitted in the nervous system?	For
		Examiner's
	[1	
(ii)		Э
	of the impulse.	
	[1	ı 1
		1
(:::)	The impulse takes 0.00 seconds to use from the figure to the original cond	_
(iii)	The impulse takes 0.02 seconds to pass from the finger to the spinal cord, a distance of 1.5 metres. Calculate the speed of the impulse. Show your working.	d
	alotation of the method. Calculate the opening of the impulsor effect your menting.	
	Speed [2	2]
(iv)	Although the total distance the impulse travels in the reflex arc is less than 3	3
. ,	metres, the time taken is more than 0.04 seconds. Suggest why the time taken is	
	more than expected.	
	[1]
(d) (i)	Describe what would happen to the muscle and the arm when muscle V receives	s
	the nerve impulse.	
		11
	[2)1
		.1
(ii)	Explain how muscle V would return to its original position.	
		1.0
	[2	2]
	[T_4], 40	,
	[Total: 13	J

[Turn over © UCLES 2007 0610/03/O/N/07

3	(a)	Define the term excretion.
		[3]

(b) Fig. 3.1 shows a section through a kidney.

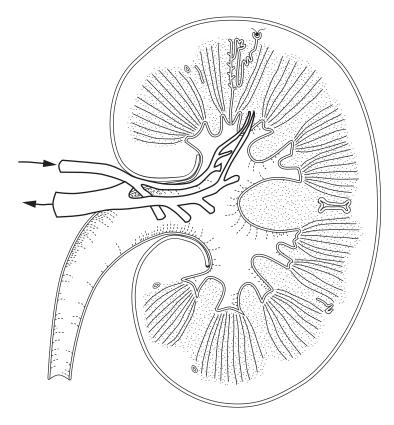


Fig. 3.1

- (i) Using label lines and the letters given, label the following on Fig. 3.1.
 - **F** where filtration occurs,
 - R the renal artery,
 - **U** where urine passes to the bladder.

[3]

© UCLES 2007 0610/03/O/N/07

(ii)	Describe the process of filtration in the kidney.	
		•••••
		••••
		[3]
iii)	Name the processes resulting in the reabsorption of	
	1. glucose,	
	2. water.	[3]

[Total: 12]

4 Fig. 4.1 shows a diagram of a section through the male reproductive organs.



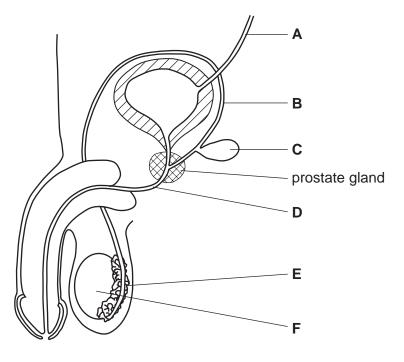


Fig. 4.1

(a) Complete the table by using the labels from Fig. 4.1 to identify each of the structures described. The first has been done for you.

description of structure	label letter
carries both urine and semen	D
where sperm are stored before ejaculation	
is cut or tied during a vasectomy	
produces fluid for sperm to swim in	
where meiosis occurs	

[4]

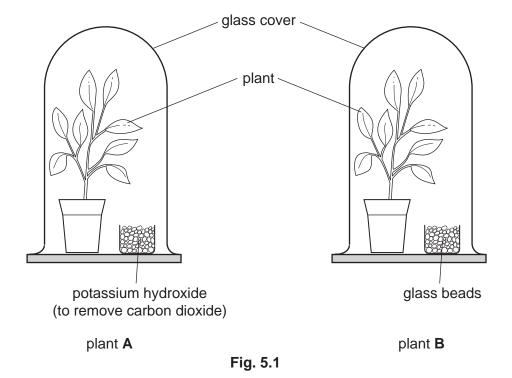
(b)	In older men the prostate gland often enlarges, reducing the diameter of tube ${\bf D}$.					
	(i)	State the name of tube D .				
		[1]				
	(ii)	Suggest and explain why a reduction in the diameter of this tube may cause a problem.				
		[2]				
(c)	Sor	ne processes in the body involve the deliberate narrowing of structures.				
		line one situation in the body where there is a mechanism to reduce the diameter of ructure for a particular purpose.				
	Sta	te the effect of this reduction in diameter.				
		[3]				

(d)	Hormones can be used as a birth control mechanism and also to increase fertility. Describe the use of named hormones in
	1. fertility drugs,
	2. chemical methods of birth control.
	[6]

[Total: 16]

5 An experiment was carried out to find out if carbon dioxide is needed for photosynthesis.

Stage 1.	Two plants, A and B , of the same size and species were kept in a dark place for 48 hours.
Stage 2.	A leaf from each plant was then tested for the presence of starch using iodine solution, to show that destarching was complete.
Stage 3.	Both plants were placed in sealed glass containers, for 24 hours, as shown in Fig. 5.1. Plant A was in the presence of potassium hydroxide beads (which absorb carbon dioxide). Plant B was in the presence of glass beads. All other conditions needed for photosynthesis were provided for both plants.
Stage 4.	After 24 hours a leaf from each plant was tested for the presence of starch.



(a) (i) The stages involved in testing a leaf for starch are shown below. The stages are in the correct sequence, but the reasons are in the wrong order. Use straight lines to match the stages with the correct reasons. One has been done for you.

For Examiner's Use

		stage		reason	
		boil the leaf in water		ethanol (alcohol) is flammable	
			1		I
		turn off any naked flames		to test for starch	
		boil the leaf in ethanol (alcohol)		to break down cell membranes	
		soak the leaf in water		to remove chlorophyll	
		add iodine solution to the leaf		to soften the leaf	
	(ii) E	xplain why chlorophyll is	removed from the	leaf before testing it for	[4] starch.
					[1]
(b)		two factors, other than synthesise.	carbon dioxide, t	hat both plants would n	eed in order to
	1.				
	2				[2]
(c)	Plant	B was used as a control	in the experiment.	Explain the importance	of this control.
					[1]
(d)	Expla	in why the plants were d	estarched.		
					[1]

(e)	Complete the table. Use ticks and crosses to show if the starch test for plants A and B
	would be positive (\checkmark) or negative (x) at stage 2 and stage 4. In each case, explain
	your answer.

stage	leaf from plant	starch test (✓ or ×)	explanation
2	A and B		
4	A		
4	В		

[3]

(f)	In a further e	xperiment,	another	destarched	plant	was k	ept in	the dark.
-----	----------------	------------	---------	------------	-------	-------	--------	-----------

The concentration of carbon dioxide in the container was measured at regular intervals and was found to increase with time.

	[3]
Explain why the concentration of carbon dioxide increased.	

[Total: 15]

Lake Victoria is the largest tropical lake in the world. Until the 1960s it provided an ecosystem with habitats for 500 species of small cichlid fish. They feed on algae (aquatic plants). Prawns also feed on algae. Nile perch were introduced into the lake. These fish are excellent food for humans, as well as providing sport for tourists. The Nile perch eat cichlids. Deforestation of the lake shore and pollution by humans caused eutrophication and resulted in a huge reduction in cichlid numbers. However, the Nile perch are able to survive in poor quality water, even when the oxygen level is low. As the cichlid population dropped, prawn numbers increased and Nile perch now eat them. (a) Define the term ecosystem. (b) Using information in the text above, state two reasons why Nile perch were introduced into Lake Victoria. 2. (c) Complete the table to identify at which trophic level each of the organisms named in the text are feeding. cichlid fish human Nile perch algae prawn trophic level organism(s) producer herbivore carnivore

For Examiner's Use

[3]

0610/03/O/N/07

(d)	Explain how eutrophication could have resulted in a reduction in the numbers of cichlid fish.	
	[4]	

[Total: 11]

16

BLANK PAGE

Permission to reproduce items where third-party owned material protected by copyright is included has been sought and cleared where possible. Every reasonable effort has been made by the publisher (UCLES) to trace copyright holders, but if any items requiring clearance have unwittingly been included, the publisher will be pleased to make amends at the earliest possible opportunity.

University of Cambridge International Examinations is part of the Cambridge Assessment Group. Cambridge Assessment is the brand name of University of Cambridge Local Examinations Syndicate (UCLES), which is itself a department of the University of Cambridge.





UNIVERSITY OF CAMBRIDGE INTERNATIONAL EXAMINATIONS International General Certificate of Secondary Education

CANDIDATE NAME					
CENTRE NUMBER			CANDIDATE NUMBER		

BIOLOGY

0610/03

Paper 3 Extended

October/November 2007

1 hour 15 minutes

Candidates answer on the Question Paper.

No Additional Materials are required.

READ THESE INSTRUCTIONS FIRST

Write your Centre number, Candidate number and name on all the work you hand in.

Write in dark blue or black pen.

You may use a pencil for any diagrams or graphs.

Do not use staples, paper clips, highlighters, glue or correction fluid.

Answer all questions.

DO NOT WRITE IN ANY BARCODES.

At the end of the examination, fasten all your work securely together.

The number of marks is given in brackets [] at the end of each question or part question.

For Examiner's Use					
1					
2					
3					
4					
5					
6					
Total					

Q

This document consists of 15 printed pages and 1 blank page.



1 Fig. 1.1 shows a diagram of a bacterial cell.

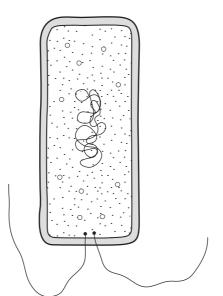


Fig. 1.1

(a)	(i)	State four structural features, present in a photosynthesising plant cell, that make it different from the bacterial cell in Fig. 1.1.
		1
		2
		3
		4[4]
	(ii)	State two structural features present in both the bacterial cell in Fig. 1.1 and in an animal cell, such as a liver cell.
		1
		2

© UCLES 2007 0610/03/O/N/07

(b)	Bacteria are examples of microorganisms.
	State two different types of food manufactured using microorganisms.
	4
	1.
	2. [2]
(c)	Many bacterial diseases can no longer be treated with antibiotics. Outline how antibiotic-resistant strains of bacteria can develop.
	[3]
	[3]
(d)	Explain why bacteria, in particular, are very useful organisms in the process of genetic engineering.
	rol
	[2]
	[Total: 13]

2 Fig. 2.1 shows the position of some of the teeth and salivary glands associated with the digestion of food in the mouth.

For Examiner's Use

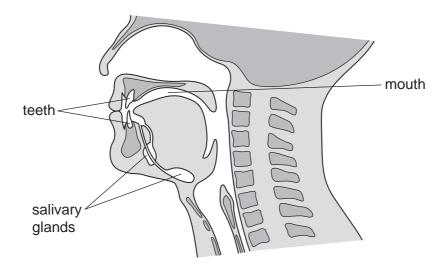


Fig. 2.1

(a)	(i)	Describe the role of the salivary glands in the digestion of food in the mouth.			
		[3]			
	(ii)	Describe the physical changes to food that are brought about by the action of the molar teeth.			
		Explain how these changes help digestion.			
		Description			
		Explanation			
		[3			

(b)	Humans who have a diet rich in sugar often suffer from tooth decay.	
	Explain how tooth decay is brought about.	'
	[3]	
(c)	Scientists have found evidence that fluoride in the diet helps to reduce tooth decay.	
	Explain how fluoride may help to reduce tooth decay.	
	[1]	
(d)	In some parts of the world, fluoride is added to the drinking water supply.	
	Outline why some people are opposed to this.	
	[3]	
	ITotal: 131	l

3	(a)	Define the term excretion.
		[3]

(b) Fig. 3.1 shows a section through a kidney.

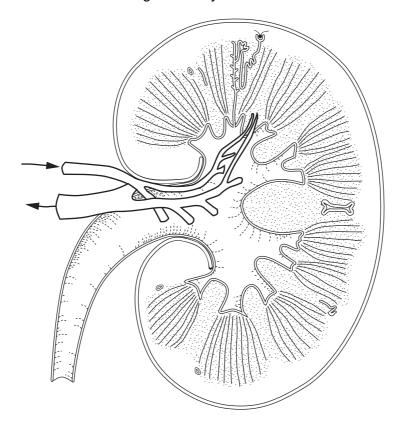


Fig. 3.1

- (i) Using label lines and the letters given, label the following on Fig. 3.1.
 - F where filtration occurs,
 - R the renal artery,
 - **U** where urine passes to the bladder.

[3]

© UCLES 2007 0610/03/O/N/07

(ii)	Describe the process of filtration in the kidney.	
		[3]
(iii)	Name the processes resulting in the reabsorption of	
	1. glucose,	
	2. water.	[3]
	[Total:	12]

4 Fig. 4.1 shows a diagram of a section through the male reproductive organs.



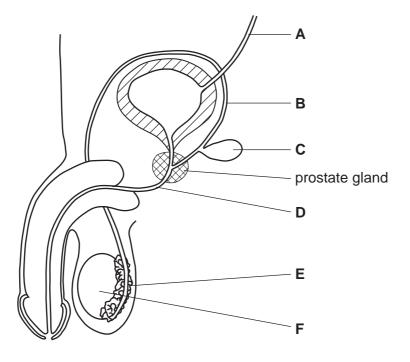


Fig. 4.1

(a) Complete the table by using the labels from Fig. 4.1 to identify each of the structures described. The first has been done for you.

description of structure	label letter
carries both urine and semen	D
where sperm are stored before ejaculation	
is cut or tied during a vasectomy	
produces fluid for sperm to swim in	
where meiosis occurs	

[4]

(b)	In older men the prostate gland often enlarges, reducing the diameter of tube ${\bf D}$.					
	(i) State the name of tube D .					
	(ii)	Suggest and explain why a reduction in the diameter of this tube may cause a problem.				
		[2]				
(c)	c) Some processes in the body involve the deliberate narrowing of structures.					
Outline one situation in the body where there is a mechanism to reduce the diameter a structure for a particular purpose.						
	State the effect of this reduction in diameter.					
		[3]				

(d)

Hormones can be used as a birth control mechanism and also to increase fertility.
Describe the use of named hormones in
1. fertility drugs,
2. chemical methods of birth control.
[6]

For Examiner's Use

[Total: 16]

5	(a)	State the role of gaseous exchange surfaces.				
			[1]			
	(b)		. 5.1 shows a section through the skin of an earthworm. The skin acts as the rthworm's gaseous exchange surface.			
			layer of watery mucus			
		7	cuticle			
			epidermis			
			capillary			
			circular muscle			
			× 500			
			Fig. 5.1 scribe two features, visible in Fig. 5.1, which make this surface well adapted for seous exchange.			
		1.				
		2.				
			[2]			
	(c)		a seeds begin to germinate when soaked in water. When the seeds germinate they pire aerobically, releasing energy.			
		(i)	Suggest why seeds need water to germinate.			
			[1]			
		(ii)	Suggest why the seeds need energy during germination.			
			[1]			

(d) Fig. 5.2 shows apparatus that can be used to investigate the uptake of oxygen by germinating pea seeds.

For Examiner's Use

Soda lime absorbs carbon dioxide.

Any changes in gas volumes in the boiling tube containing the peas will result in movement of the oil droplet.

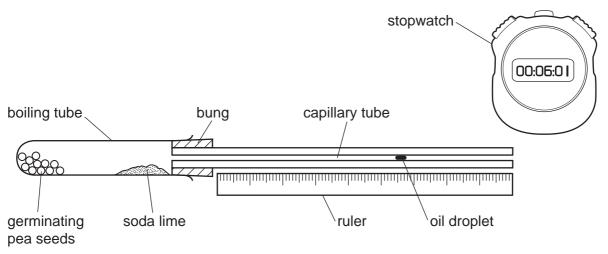


Fig. 5.2

(i)	Describe and explain what would happen to the position of the oil droplet as the peas respire aerobically.
	[3

(ii)	Describe how the apparatus could be used to measure the rate of aerobic respiration of the peas at different temperatures.
	[5]
(iii)	Suggest why temperature affects the rate of respiration.
	[2]
	[Total: 45]

[Total: 15]

6 Lake Victoria is the largest tropical lake in the world. Until the 1960s it provided an ecosystem with habitats for 500 species of small cichlid fish. They feed on algae (aquatic plants). Prawns also feed on algae.

For Examiner's Use

Nile perch were introduced into the lake. These fish are excellent food for humans, as well as providing sport for tourists. The Nile perch eat cichlids.

Deforestation of the lake shore and pollution by humans caused eutrophication and resulted in a huge reduction in cichlid numbers. However, the Nile perch are able to survive in poor quality water, even when the oxygen level is low. As the cichlid population dropped, prawn numbers increased and Nile perch now eat them.

nun	nbers increased and N	lile perch no	ow eat them.		
(a)	Define the term ecos	ystem.			
					[0]
(b)	Using information in into Lake Victoria.	the text abo	ove, state two re	easons why Nile perch we	ere introduced
	1				
	2.				
					[2]
(c)	Complete the table the text are feeding.	o identify a	t which trophic	level each of the organis	sms named in
	algae cichl	id fish	human	Nile perch	prawn
	trophic level		orga	nism(s)	
	producer				
	herbivore				

[3]

© UCLES 2007 0610/03/O/N/07

carnivore

(d)	Explain how eutrophication could have resulted in a reduction in the numbers of cichl fish.	
		 4]

[Total: 11]

16

BLANK PAGE

Permission to reproduce items where third-party owned material protected by copyright is included has been sought and cleared where possible. Every reasonable effort has been made by the publisher (UCLES) to trace copyright holders, but if any items requiring clearance have unwittingly been included, the publisher will be pleased to make amends at the earliest possible opportunity.

University of Cambridge International Examinations is part of the Cambridge Assessment Group. Cambridge Assessment is the brand name of University of Cambridge Local Examinations Syndicate (UCLES), which is itself a department of the University of Cambridge.