





# UNIVERSITY OF CAMBRIDGE INTERNATIONAL EXAMINATIONS International General Certificate of Secondary Education

BIOLOGY 0610/11

Paper 1 Multiple Choice October/November 2009

45 minutes

Additional Materials: Multiple Choice Answer Sheet

Soft clean eraser

Soft pencil (type B or HB is recommended)

#### **READ THESE INSTRUCTIONS FIRST**

Write in soft pencil.

Do not use staples, paper clips, highlighters, glue or correction fluid.

Write your name, Centre number and candidate number on the Answer Sheet in the spaces provided unless this has been done for you.

There are **forty** questions on this paper. Answer **all** questions. For each question there are four possible answers **A**, **B**, **C** and **D**.

Choose the one you consider correct and record your choice in soft pencil on the separate Answer Sheet.

#### Read the instructions on the Answer Sheet very carefully.

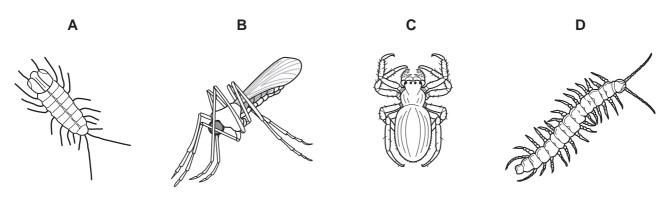
Each correct answer will score one mark. A mark will not be deducted for a wrong answer. Any rough working should be done in this booklet.



1	Which process produces heat to maintain a person's body temperature?				
	Α	excretion			
	В	nutrition			
	С	reproduction			
	D	respiration			
2	Wh	nich shows an organism that has been named using the binomial syster			

- m?
  - Bacterium
  - Flowering plant В
  - HIV C
  - Homo sapiens
- The diagram shows four arthropods. 3

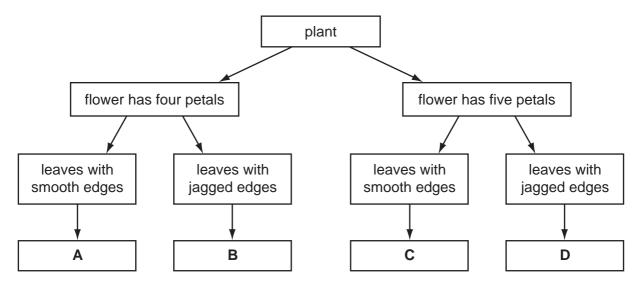
Which arthropod is an insect?



4 The diagram shows a flowering plant.

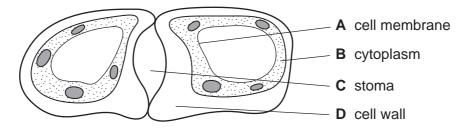


Use the key to identify the plant.

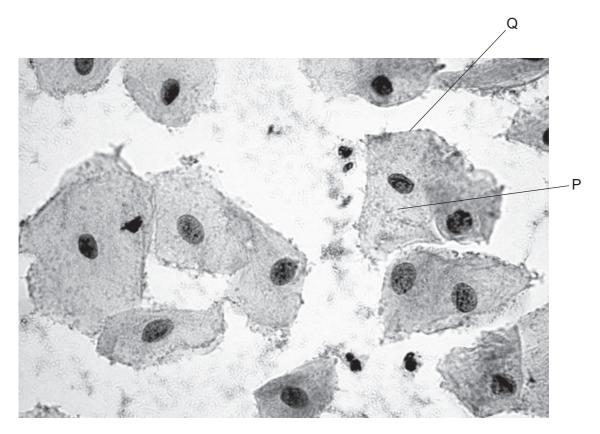


5 The diagram shows a student's drawing of guard cells.

Which labelling line is **not** correct?



**6** The photograph shows some human cells under the microscope.



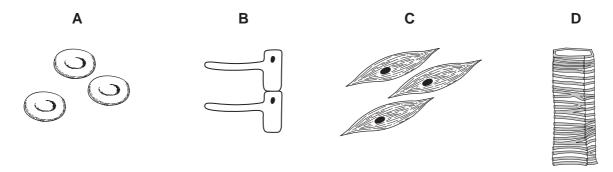
What are structures P and Q?

	Р	Q		
Α	cytoplasm	cell membrane		
В	cytoplasm	cell wall		
С	nucleus	cell membrane		
D	nucleus	cell wall		

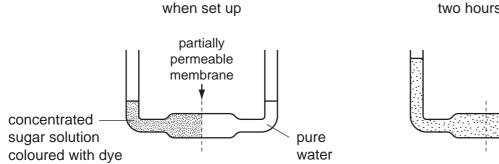
- 7 Which cell moves dust particles out of the body?
  - A ciliated
  - **B** muscle
  - C red blood
  - **D** xylem

8 The diagrams show four types of tissues found in living organisms.

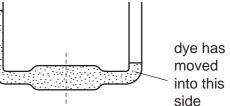
Which tissue is involved in contraction?



- 9 What increases the rate of diffusion of oxygen into red blood cells in the lungs?
  - Air leaving the lungs is saturated with water vapour.
  - В Air leaving the lungs still contains 16 % oxygen.
  - C Blood arriving in the lungs is saturated with oxygen.
  - D Blood is taken away from the lungs as it circulates.
- **10** The diagrams show an experiment when set up and the same experiment two hours later.



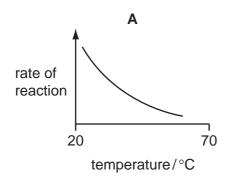
two hours later

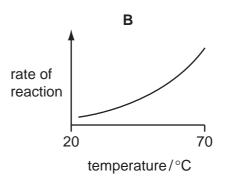


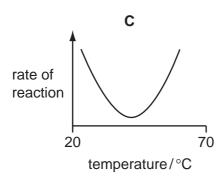
What explains the movement of water and dye?

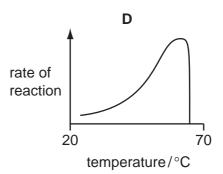
	movement of water	movement of dye				
Α	diffusion	osmosis				
В	osmosis	diffusion				
С	osmosis	translocation				
D	translocation	diffusion				

11 Which graph shows the effect of temperature on the activity of a human digestive enzyme?



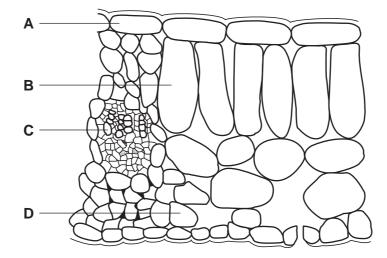






12 The diagram shows a section through a leaf.

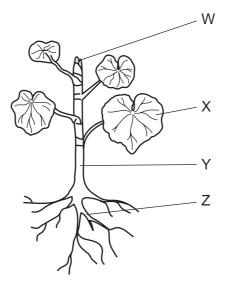
Which cell type absorbs the most carbon dioxide during the day?



13 Which element is found in a molecule of chlorophyll?

- **A** calcium
- **B** iron
- C lead
- **D** magnesium

- 14 Which substances do root hairs take from the soil?
  - A water and carbon dioxide
  - **B** water and mineral ions
  - C carbon dioxide and oxygen and mineral ions
  - **D** carbon dioxide and oxygen and water
- 15 The diagram shows a plant.

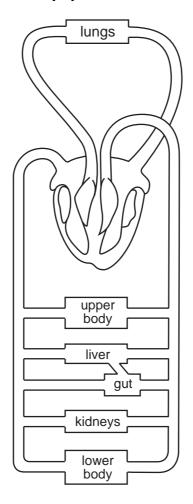


What is the pathway taken by most of the water absorbed by this plant?

- $A \quad X \to Y \to Z$
- $\textbf{B} \quad \textbf{W} \rightarrow \textbf{Y} \rightarrow \textbf{Z}$
- $\boldsymbol{C} \quad Z \to Y \to X$
- $\mathbf{D} \quad Z \to Y \to W$
- 16 What describes the aortic (semi-lunar) and bicuspid (mitral) heart valves when the left ventricle is relaxing?

	aortic valve	bicuspid valve			
Α	closed	closed			
В	closed	open			
С	open	closed			
D	open	open			

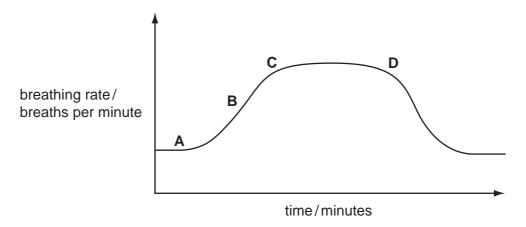
17 The diagram shows the blood circulatory system of a human.



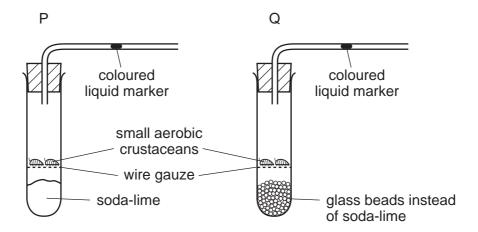
How many times does the blood pass through the heart on its way from the kidneys to the aorta?

- A one
- **B** two
- **C** four
- **D** more than four

18 From the graph, when did the person begin a period of vigorous exercise after resting?



- **19** Which word equation represents anaerobic respiration in human muscle?
  - **A** glucose → carbon dioxide + ethanol (alcohol)
  - **B** glucose → carbon dioxide + lactic acid
  - **C** glucose → ethanol (alcohol)
  - **D** glucose  $\rightarrow$  lactic acid
- 20 The diagram shows two experiments on the gaseous exchange in small aerobic crustaceans.
  Soda-lime absorbs carbon dioxide.



Which way does the liquid marker move?

	P Q			
Α	left	right		
В	left	stays still		
С	right	left		
D	right	stays still		

- 21 In which organ is alcohol broken down?
  - **A** brain
  - **B** kidney
  - C liver
  - **D** stomach
- **22** Blood passes through the kidney and some substances leave the blood as filtered liquid. From this liquid certain substances are reabsorbed back into the blood.

The table shows the percentage of four substances in the blood plasma, the filtered liquid and urine.

	percentage of substance				
substance	in the blood in the filtered liquid		in the urine		
glucose	0.10	0.10	0.00		
protein	9.00	0.00	0.00		
urea	0.03	0.03	2.00		
water	90.0	99.0	97.0		

Which substances are reabsorbed from the filtered liquid?

- A glucose and water
- B protein and glucose
- **C** urea and protein
- **D** water and urea
- 23 After a meal, the concentration of blood glucose increases.

What then causes the concentration of blood glucose to return to normal?

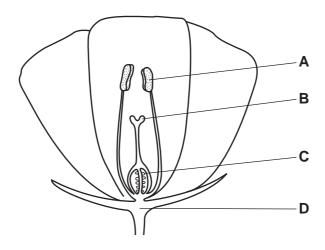
- A adrenalin
- B blood cells
- **C** insulin
- **D** platelets

24 A bright light suddenly shines into a person's eyes.

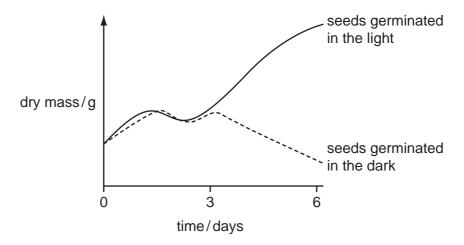
What happens?

- A The lenses become more concave.
- **B** The lenses become more convex.
- **C** The pupils become larger.
- **D** The pupils become smaller.
- 25 How does the rhythm method of family planning work?
  - A A physical barrier stops sperms reaching the egg.
  - **B** Implantation is prevented.
  - **C** Intercourse is avoided near the time of ovulation.
  - **D** Ovulation is prevented.
- 26 The diagram shows a flower in section.

Where will fertilisation occur?

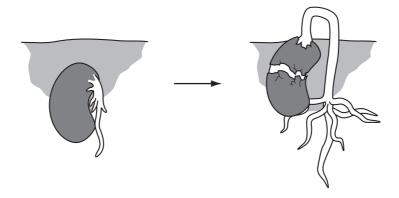


**27** The graph shows the changes in the dry masses of two similar samples of seeds from the start of germination.



What causes the change in dry mass after day 3 of the seeds germinated in the light?

- A All the stored food has been used up.
- **B** A lot of water has been absorbed.
- C Photosynthesis has begun.
- **D** The respiration rate has increased.
- 28 The diagram shows a bean seed when planted and the same seed two days later.



Which conditions are necessary for these changes to occur?

	suitable temperature	presence of water	presence of carbon dioxide	presence of oxygen
Α	✓	✓	✓	X
В	✓	✓	X	✓
С	✓	X	✓	✓
D	X	✓	✓	✓

29	Albinism is an	inherited c	ondition i	n which r	piament (	does not	develop	in the skin.	hair and e	eves.
----	----------------	-------------	------------	-----------	-----------	----------	---------	--------------	------------	-------

The albino allele is recessive.

What are the chances of albino parents having a normal child?

- **A** 0%
- **B** 50 %
- **C** 75%
- **D** 100%

### **30** In cats, the allele for short hair is dominant to the allele for long hair.

A short-haired cat and a long-haired cat had several families of offspring (kittens). All their kittens were short-haired.

One of these kittens matured and mated with a long-haired cat.

What would be the expected phenotypes of their offspring?

- A 1:1 short to long
- B 3:1 short to long
- C all long-haired
- D all short-haired

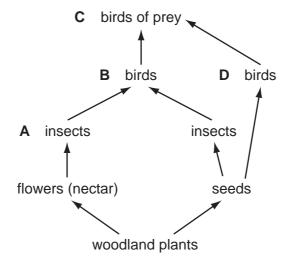
# 31 A man who was blood group A and a woman who was blood group B had four children, each with a different blood group A, B, AB and O.

Which type of variation does this demonstrate?

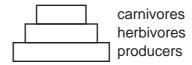
- A continuous, environmental and genetic
- B continuous and genetic only
- C discontinuous, environmental and genetic
- D discontinuous and genetic only

**32** The diagram shows some food relationships in a woodland area.

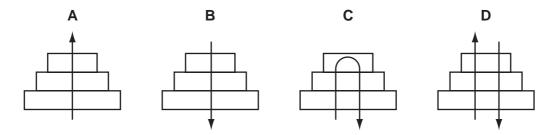
Which of the labelled animals are in competition with seed-eating insects for their food?



33 The diagram represents a pyramid of biomass within an ecosystem.

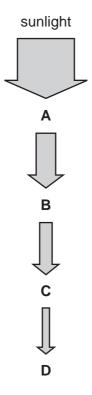


What shows the direction of energy flow through the pyramid?

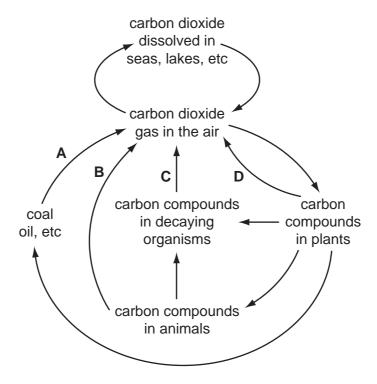


**34** The diagram shows the flow of energy through four organisms in a food chain.

Which organism is a producer?



35 Which arrow represents carbon dioxide from plant respiration?

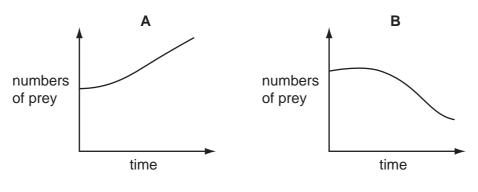


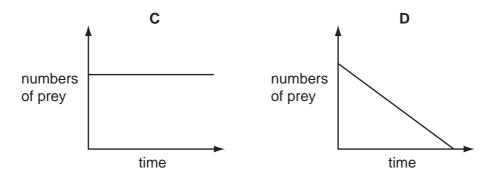
**36** The equation shows the breakdown of glucose during aerobic respiration.

This process is a part of

- A the carbon cycle only.
- B the energy cycle only.
- C the carbon and water cycles.
- **D** the water cycle only.

37 Which graph shows the effect on the numbers of prey when their predators are removed?





38 The diagram shows a food chain.

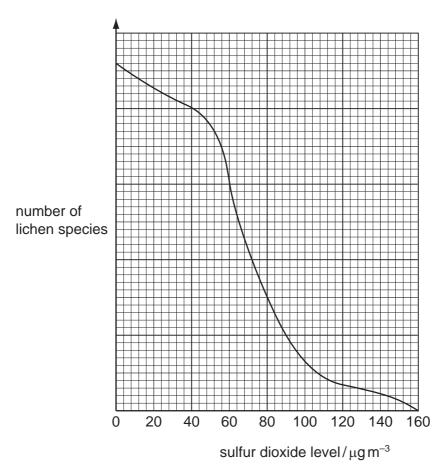
A person sprays the rose-bush with pesticide.

Which organism does the person want to kill?

39 The levels of carbon dioxide in the Earth's atmosphere have increased during the last one hundred years.

What is the most likely cause of this?

- A cutting down large areas of forest
- **B** increased production of crops
- C over-use of inorganic fertilisers
- D widespread use of pesticides
- **40** The graph shows the relationship between sulfur dioxide pollution and the number of lichen species found on trees.



From the graph, which statement is correct?

- A As sulfur dioxide levels increase the number of lichen species decreases.
- **B** Lichens cannot survive if any sulfur dioxide is present.
- **C** Lichens are not affected by sulfur dioxide pollution.
- **D** As sulfur dioxide levels increase so do numbers of lichen species.

## **BLANK PAGE**

## **BLANK PAGE**

### **BLANK PAGE**

Permission to reproduce items where third-party owned material protected by copyright is included has been sought and cleared where possible. Every reasonable effort has been made by the publisher (UCLES) to trace copyright holders, but if any items requiring clearance have unwittingly been included, the publisher will be pleased to make amends at the earliest possible opportunity.

University of Cambridge International Examinations is part of the Cambridge Assessment Group. Cambridge Assessment is the brand name of University of Cambridge Local Examinations Syndicate (UCLES), which is itself a department of the University of Cambridge.