



UNIVERSITY OF CAMBRIDGE INTERNATIONAL EXAMINATIONS International General Certificate of Secondary Education

CANDIDATE NAME					
CENTRE NUMBER			CANDIDATE NUMBER		

BIOLOGY 0610/33

Paper 3 Extended

October/November 2013

1 hour 15 minutes

Candidates answer on the Question Paper.

No Additional Materials are required.

READ THESE INSTRUCTIONS FIRST

Write your Centre number, candidate number and name on all the work you hand in.

Write in dark blue or black pen.

You may use a pencil for any diagrams or graphs.

Do not use staples, paper clips, highlighters, glue or correction fluid.

DO NOT WRITE IN ANY BARCODES.

Answer all questions.

Electronic calculators may be used.

You may lose marks if you do not show your working or if you do not use appropriate units.

At the end of the examination, fasten all your work securely together.

The number of marks is given in brackets [] at the end of each question or part question.

BLANK PAGE

1 Crabs are classified, along with prawns, shrimps and lobsters, as crustaceans. Most crabs live in the sea, although some live in freshwater and there are a few land-dwelling crabs.

For Examiner's Use

Fig. 1.1 shows the structure of a typical crab.

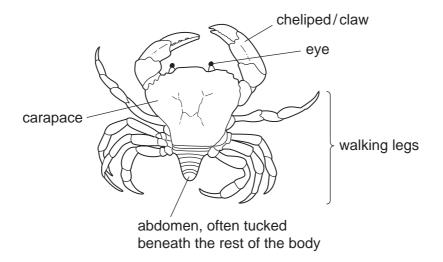


Fig. 1.1

(a)	State	the	group	of	animals	that	includes	crustaceans,	insects,	arachnids	and
	myriap	oods.									
											[1]

Fig. 1.2 shows four different species of crab.

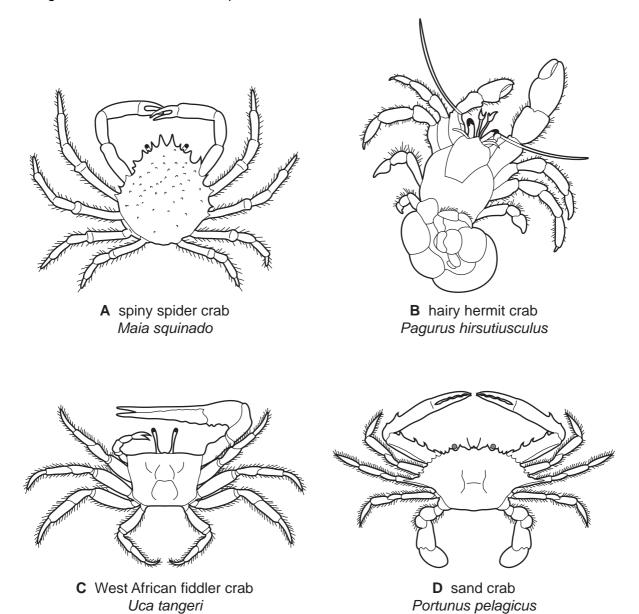


Fig. 1.2

(b) Biologists use dichotomous keys to identify different species. Use Fig. 1.1 and Fig. 1.2 to state one visible feature of each species of crab A, B, C and **D**, that could be used in a dichotomous key to identify crabs. C (c) Crabs show variation in many features. (i) State one feature of crabs that shows continuous variation. (ii) Describe how you would measure variation in the feature you have given in (i).

For Examiner's Use

(d)	Crabs produce huge numbers of offspring, but their populations remain fairly constant from year to year.
	Explain why.
	[3]
(e)	Emergency medical packs contain bandages made from chitosan.
	Chitosan comes from the exoskeleton of crustaceans and has a positive charge to attract red blood cells. It helps blood clot quickly and also has antibacterial properties.
	Explain the benefits of using bandages made from chitosan.
	[3]
	[Total: 13]

2

Во	/ine	somatotropin (BST) is a protein hormone that stimulates growth in cows.
(a)	(i)	Name the small molecules that are joined together to make proteins.
		[1]
	(ii)	Define the term <i>growth</i> .
		[2]
(b)		netic engineering techniques similar to those used for producing human insulin were ed to make bacteria produce BST.
	Ou	tline the way in which genetic engineering was used to produce BST.
		[3]

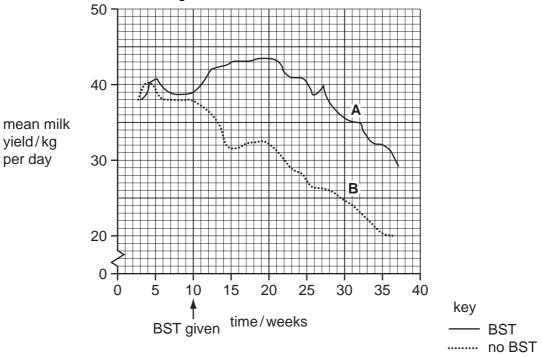
For Examiner's Use (c) The effects of BST on milk production and the food energy intake of cows were investigated.

The milk yield and food energy intake were recorded each day for each cow in two groups, **A** and **B**.

For Examiner's Use

- Group A received BST treatment at week 10.
- Group B did not receive any BST.

The results are shown in Fig. 2.1.



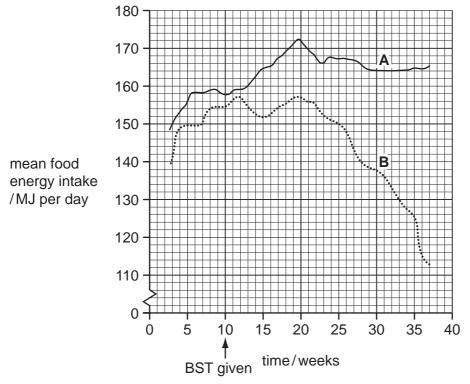


Fig. 2.1

(1)	food energy intake. You will gain credit if you use data from Fig. 2.1 in your answer.
	mean milk yield
	mean food energy intake
	[6]
(ii)	Various studies have shown that there is little economic benefit from using BST.
(,	Use the results from Fig. 2.1 to explain why this might be so.
	[3]
	[3]

[3]

	10
(d)	The US Food and Drug Administration certifies that milk from cows treated with BST is as safe as milk from cows not treated with the hormone.
	It is impossible to test milk to detect the use of BST, but some milk producers in the US label their milk to indicate that it is BST-free.
	Discuss the reasons for labelling milk to show whether it has come from cattle treated with BST or not.
	[3]
	[Total: 18]
Fig.	3.1 shows a vertical section of a kidney.
	F G
	Fig. 3.1
(a)	Name the parts E, F and G.
	E

© UCLES 2013 0610/33/O/N/13

3

F

G

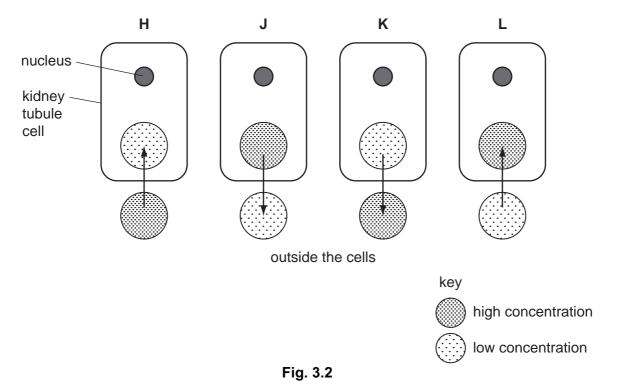
(b) Substances move into and out of cells in kidney tubules.

Fig. 3.2 shows four processes, \mathbf{H} , \mathbf{J} , \mathbf{K} and \mathbf{L} , that occur in cells lining the kidney tubule.

Examiner's Use

For

The net movement of substance is shown by an arrow, in each case.



(i) Complete Table 3.1 by stating the letter, **H**, **J**, **K** or **L**, which identifies each of the processes. Give a reason for each answer.

Table 3.1

process	letter	reason
diffusion of oxygen		
active uptake of sodium ions		

[4]

	(ii)	Glucose is filtered from the blood. Usually all of it is reabsorbed by the kidney tubules so that there is none present in the urine.
		Name the part of the kidney where filtration occurs.
		[1]
	(iii)	Use Fig. 3.2 to describe how kidney tubules reabsorb glucose from the filtrate.
		[2]
(c)		en plants are grown in a solution that includes a poison that prevents respiration, roots continue to absorb water, but do not absorb many ions.
	Exp	plain this result.
		[3]
		[Total: 13]

Question 4 begins on page 14.

4 (a) Yeast cells and human muscle cells can carry out both aerobic and anaerobic respiration.

For Examiner's Use

Complete Table 4.1 by writing the end products of aerobic and anaerobic respiration in these two types of cell.

Table 4.1

	end products of respiration				
cell	aerobic	anaerobic			
yeast	+	+			
human muscle cell	+				

[4]

- **(b)** During exercise there are changes to:
 - breathing rate;
 - ventilation rate;
 - oxygen absorption;
 - heart rate;
 - blood pressure.

The effect of strenuous exercise is shown in Table 4.2.

Table 4.2

	before exercise	immediately after exercise
breathing rate / breaths per minute	11	22
ventilation rate (volume of air taken into the lungs per minute) / dm³ per minute	6	90
oxygen absorption / cm³ per minute	250	2500
heart rate / beats per minute	65	170
blood pressure / kPa	15	25

Explain why the changes shown in Table 4.2 occur during exercise.
[5]
[5]

[Total: 9]

5 (a) In 2005, the World Health Organization estimated that there were 2.3 million children infected with HIV.

For Examiner's Use

Most children become infected from their mothers at birth or during breast feeding. Very few become infected by movement of HIV across the placenta.

Without any treatment, 25-40% of babies of mothers who are HIV positive (HIV+) will be infected. However, there are very effective treatments that have reduced transmission rates to 1%.

This has been achieved by:

- encouraging mothers to be tested for HIV;
- treating mothers and new-born babies with drugs that prevent HIV spreading within the body and reduce the chances of infection at birth;
- advising mothers not to breast feed if they are HIV+.

	Explain the meaning of the following terms as used in the passage above:
	transmission;
ļ	
	drug.
•	[2]
	In many countries, there are dangers in using milk powder because it cannot be prepared under sterile conditions.
	Explain the dangers of feeding non-sterile milk to children who may be HIV+.
ı	
ı	
ı	
•	
ı	[4]

(C)	Even though there is a risk of HIV infection, it is sometimes advised that women breast feed their babies.	For Examiner's Use
	Explain the advantages of breast feeding.	
	[4]	
(d)	State two ways in which an adult may become infected with HIV.	
	1	
	2[2]	
	2	
Che	2 [2]	
	[2] [7] [7] [7] [7] [7] [7] [7] [7] [7] [7	
	[2] [7] [7] [7] [7] [7] [7] [7] [7] [7] [7	
	[2] [7] [7] [7] [7] [7] [7] [7] [7] [7] [7	
	[2] [7] [7] [7] [7] [7] [7] [7] [7] [7] [7	
	[2] [Total: 12] emical fertilisers are used to improve crop productivity. Outline how chemical fertilisers improve the productivity of crops.	
	[2] [Total: 12] emical fertilisers are used to improve crop productivity. Outline how chemical fertilisers improve the productivity of crops.	
	[2] [Total: 12] emical fertilisers are used to improve crop productivity. Outline how chemical fertilisers improve the productivity of crops.	

6

Some students investigated the effect of acid on the germination and growth of seedlings. Seeds were placed onto paper that had been soaked in different concentrations of sulfuric acid.

For Examiner's Use

Ten seeds were placed into each dish.

The students measured the lengths of roots and shoots. Their results are shown in Fig. 6.1.

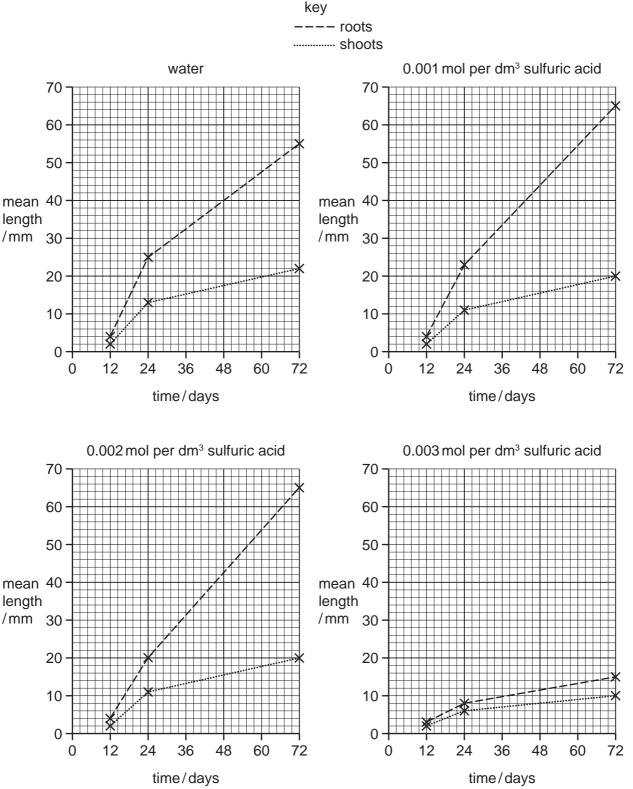


Fig. 6.1

(b)	State the conditions necessary for seeds to germinate.	For Examiner's Use
	[3]	
(c)	Describe the effects of increasing the concentration of sulfuric acid on the growth of roots and shoots of the seedlings.	
	You will gain credit if you use data from Fig. 6.1 in your answer.	
	Tou will gaill ordar if you doo data from Fig. 6.1 in your anower.	
	[4]	
(d)	Acid rain is formed when sulfur dioxide (SO_2) and oxides of nitrogen (NO_x) dissolve in rain water.	
	Explain why concentrations of sulfur dioxide in the atmosphere have increased over the last 150 years.	
	[2]	
		I

(e)	Describe three effects of acid rain on organisms and their environment.	For Examiner's
	1	Use
	2	
	3	
	[3]	
	[Total: 15]	

 T D Etherton & D E Bauman; Biology of Somatotropin in Growth and Lactation of Domestic Animals; Physiological Reviews; Vol.78, No.3; July 1998; http://physrev.physiology.org/content/78/3/745.html.
 G Fleet et al; Acid rain in the classroom: a student research project; Journal of Biological Education; 1987. Figure 2.1

Figure 6.1

Permission to reproduce items where third-party owned material protected by copyright is included has been sought and cleared where possible. Every reasonable effort has been made by the publisher (UCLES) to trace copyright holders, but if any items requiring clearance have unwittingly been included, the publisher will be pleased to make amends at the earliest possible opportunity.

Cambridge International Examinations is part of the Cambridge Assessment Group. Cambridge Assessment is the brand name of University of Cambridge Local Examinations Syndicate (UCLES), which is itself a department of the University of Cambridge.