

UNIVERSITY OF CAMBRIDGE INTERNATIONAL EXAMINATIONS International General Certificate of Secondary Education

CANDIDATE NAME		
CENTRE NUMBER	CANDIDATE NUMBER	

CHEMISTRY

Paper 6 Alternative to Practical

May/June 2010

1 hour

0620/63

Candidates answer on the Question Paper.

No Additional Materials are required.

READ THESE INSTRUCTIONS FIRST

Write your Centre number, candidate number and name on all the work you hand in.

Write in dark blue or black pen.

You may use a pencil for any diagrams, graphs or rough working.

Do not use staples, paper clips, highlighters, glue or correction fluid.

DO NOT WRITE IN ANY BARCODES.

Answer **all** questions.

At the end of the examination, fasten all your work securely together.

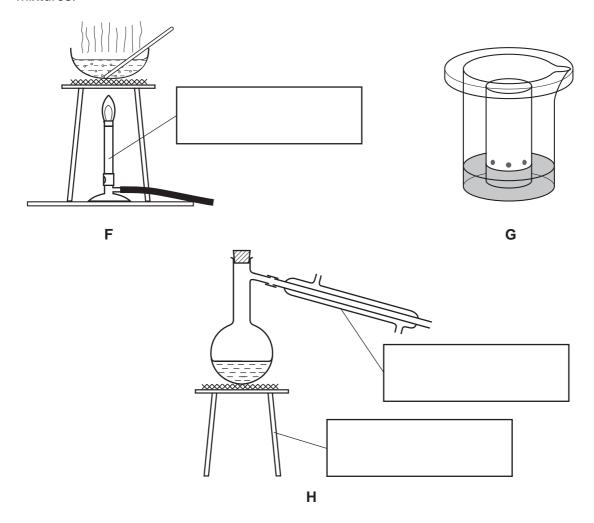
The number of marks is given in brackets [] at the end of each question or part question.

For Exam	iner's Use
1	
2	
3	
4	
5	
6	
7	
Total	

This document consists of 14 printed pages and 2 blank pages.



1 The diagrams show three sets of apparatus, **F**, **G** and **H**, used to separate three different mixtures.

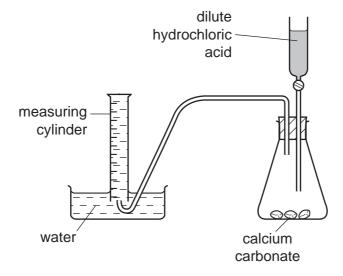


(a) Co	emplete the boxes to name the apparatus used.	[3]
(b) (i)	Which apparatus is used to obtain crystals of a salt from a solution of the salt?	
		[1]
(ii)	Which apparatus is used to separate a mixture of coloured dyes?	
		[1]
	[Tota	l: 5]

2 A student investigated the green colour in grass. The student followed these instructions.

1 2 3	Cut the grass into small pieces and crush the grass by grinding with sand and ethanol. Decant the liquid. Investigate which colours are present in the green solution.
(a)	Name the apparatus used to crush the grass in instruction 1.
	[1]
(b)	Explain the term <i>decant</i> .
	[1]
(c)	Outline how the student could carry out instruction 3. You may draw a diagram to help you answer this question.
	[4]
	[Total: 6]

3 Two students investigated the speed of reaction between excess calcium carbonate and dilute hydrochloric acid using the apparatus below.



Large lumps of calcium carbonate were used.

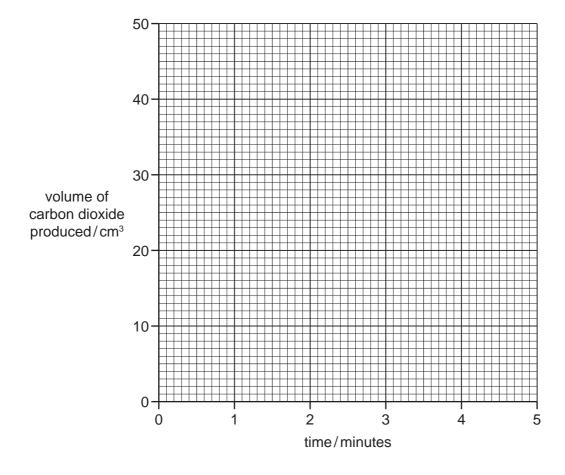
The volume of carbon dioxide produced was measured every minute for five minutes.

(a) Use the measuring cylinder diagrams to complete the table of results.

time/minutes	measuring cylinder diagram	total volume of carbon dioxide produced/cm ³
0	5 = 10	
1	15 20 25	
2	—25 —30 —35	
3	= 35 = 40 = -45	
4	40 - 45 - 50	
5	40 	

[3]

(b) Plot the results on the grid below and draw a smooth line graph.



(c) Which point appears to be inaccurate? E	=xpiain	wny.
---	---------	------

		[2]

(d) Sketch on the grid, the graph you would expect if the experiment was repeated using small lumps of calcium carbonate. [2]

[Total: 11]

4 A student investigated the reaction of aqueous potassium hydroxide with two different acids, acid **C** and acid **D**.

Two experiments were carried out.

Experiment 1

By using a measuring cylinder, 40 cm³ of aqueous potassium hydroxide was poured into a conical flask and the initial temperature of the solution was measured.

A burette was filled with acid **C** up to the 0.0 cm³ mark.

10 cm³ of acid **C** was added to the potassium hydroxide in the flask. The temperature of the mixture was measured.

Further 10 cm³ portions of acid **C** were added to the mixture in the flask, stirring with the thermometer until a total volume of 60 cm³ of acid **C** had been added. The temperatures after each 10 cm³ portion had been added were measured.

(a) Use the thermometer diagrams to record the temperatures in the table of results.

volume of acid C added/cm ³	thermometer diagrams	temperature/°C
0	30	
10	30 25 20	
20		
30		
40	30 25 25	
50		
60	30	

[2]

Experiment 2

The burette was emptied and rinsed with water. Experiment 1 was repeated using acid **D**.

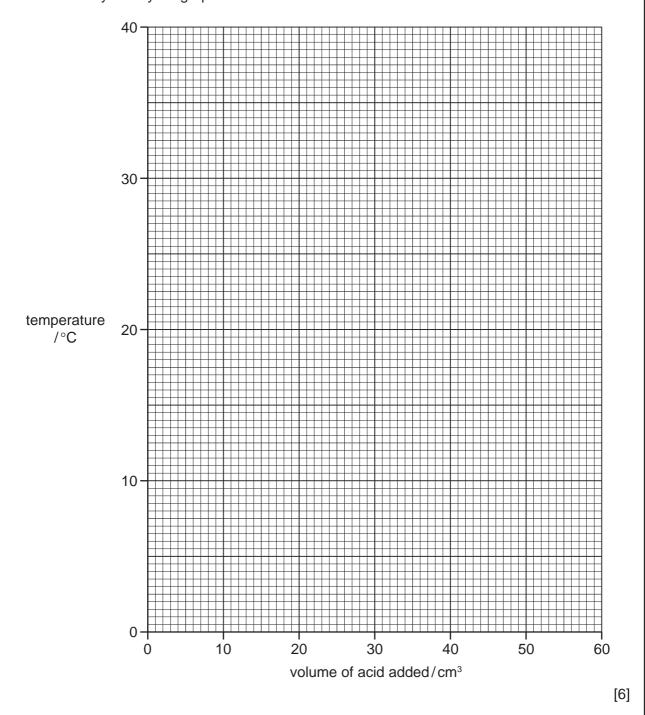
(b) Use the thermometer diagrams to record the temperatures in the table of results.

Table of results

volume of acid D added/cm ³	thermometer diagrams	temperature/°C
0		
10		
20	35	
30		
40	35 130 25	
50	¹ 35 - 30 - 25	
60	- 35 - 30 - 25	

[2]

(c) Plot the results for Experiments 1 and 2 on the grid and draw two smooth line graphs. Clearly label your graphs.



(d) From your graph, deduce the temperature of the mixture when 6 cm³ of acid C reacted with potassium hydroxide in Experiment 1.

Show clearly	√ on the	graph	how yo	u worked	d out	your answer.
--------------	----------	-------	--------	----------	-------	--------------

.....°C [2]

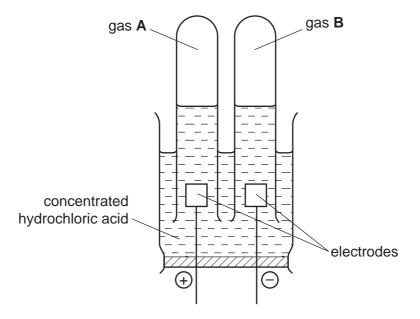
(e)	(i)	Which experiment produced the larger temperature change?
		[1]
((ii)	Suggest why the temperature change is greater in this experiment.
		[2]
(f)	Wh	y was the burette rinsed with water in Experiment 2?
		[1]
(g)		dict the temperature of the reaction mixture in Experiment 2 after 1 hour. Explain your wer.
		[2]
		[Total: 18]

5 Solid E was analysed. E was a calcium salt. The tests on the solid and some of the observations are in the following table. Complete the observations in the table.

tests			observations	
test	s on	solid E		
(a)	Appearance of solid E .		white crystalline solid	
(b)	A little of solid E was heated in a test-tube.		colourless drops of liquid formed at the top of the tube	
(c)	(c) A little of solid E was dissolved in distilled water.			
	The solution was divided into four test-tubes and the following tests were carried out.			
	(i)	To the first test-tube of solution, drops of aqueous sodium hydroxide were added. Excess sodium hydroxide was then added to the test-tube.	[3]	
	(ii)	Test (i) was repeated using aqueous ammonia solution instead of aqueous sodium hydroxide.	[1]	
(i	iii)	To the third test-tube of solution, dilute hydrochloric acid was added followed by barium chloride solution.	no reaction	
(i	v)	To the fourth test-tube of solution, aqueous sodium hydroxide and aluminium powder were added. The mixture was heated.	effervescence pungent gas given off turned damp litmus paper blue	

(d)	What does test (b) tell you about solid E .
(e)	What does test (c)(iii) tell you about solid E?
	[1]
(f)	Identify the gas given off in test (c)(iv).
	[1]
(g)	What conclusions can you draw about solid E ?
	[2]
	[Total: 9]

6 Concentrated hydrochloric acid was broken down by the passage of electricity using this apparatus.



(a)	What is the name of this process?	
		[1]
(b)	Suggest a suitable material from which to make the electrodes.	
		[1]
(c)	Gas A is chlorine. Give a test for chlorine.	
	test	
	result	[2]
(d)	Gas B pops when tested with a lighted splint. What is gas B ?	
		[1]
	[Total:	: 51

_			
7	Metal cooking containers	, such as saucepans,	, can be made from copper or steel.

Outline experiments that could be carried out to show which of these metals would be most suitable for a saucepan. You are provided with pieces of copper and steel foil. Common laboratory chemicals and apparatus are available.
Continion laboratory chemicals and apparatus are available.
[6]
[Total: 6]

BLANK PAGE

BLANK PAGE

Permission to reproduce items where third-party owned material protected by copyright is included has been sought and cleared where possible. Every reasonable effort has been made by the publisher (UCLES) to trace copyright holders, but if any items requiring clearance have unwittingly been included the publisher will be pleased to make amends at the earliest possible opportunity.

University of Cambridge International Examinations is part of the Cambridge Assessment Group. Cambridge Assessment is the brand name of University of Cambridge Local Examinations Syndicate (UCLES), which is itself a department of the University of Cambridge.