



# UNIVERSITY OF CAMBRIDGE INTERNATIONAL EXAMINATIONS International General Certificate of Secondary Education

CANDIDATE NAME				
CENTRE NUMBER		CANDIDATE NUMBER		
CHEMISTRY 0620/63				
Paper 6 Alternative to Practical		Octo	ober/November 2010	
			1 hour	

#### **READ THESE INSTRUCTIONS FIRST**

No Additional Materials are required.

Candidates answer on the Question Paper.

Write your Centre number, candidate number and name on all the work you hand in. Write in dark blue or black pen.

You may use a pencil for any diagrams, graphs or rough working. Do not use staples, paper clips, highlighters, glue or correction fluid. DO **NOT** WRITE IN ANY BARCODES.

Answer **all** questions.

At the end of the examination, fasten all your work securely together.

The number of marks is given in brackets [ ] at the end of each question or part

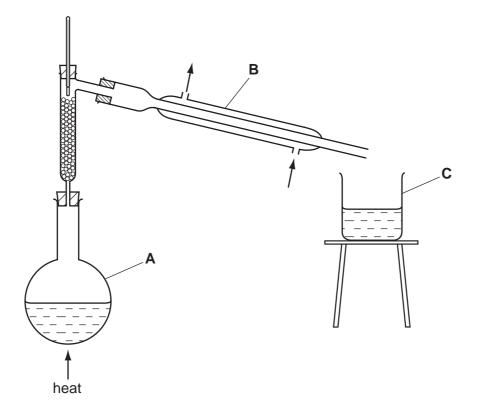
The number of marks is given in brackets [ ] at the end of question.

For Examiner's Use	
1	
2	
3	
4	
5	
6	
7	
Total	

This document consists of 11 printed pages and 1 blank page.



A student separated a mixture of two alkanes, decane (b.p. 174 °C) and octane (b.p. 126 °C) using the apparatus shown below.



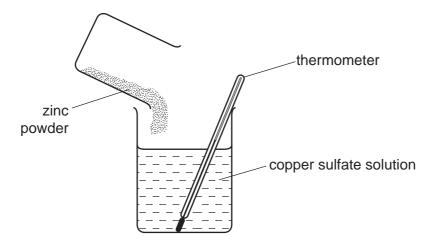
(a)	(i)	Name this method of separation.	
			[1]
	(ii)	Name the pieces of apparatus labelled	
		A	
		В	[2]
(b)	Wh	y would an electric heater be used rather than a flame for heating this mixture?	
			[1]
(c)	Wh	ich of the two alkanes would be collected first at <b>C</b> ?	
			[1]
(d)	Hov	w would the student know when the second alkane began to be collected?	
			[1]
		[Total	: 6]

2		ne notes below show the steps taken by a student to prepare crystals of hydrated nickel trate, Ni(NO <sub>3</sub> ) <sub>2</sub> .6H <sub>2</sub> O.		
		Step 1		Place 25 cm³ of dilute nitric acid in a beaker.
		Ste	p 2	Add nickel carbonate powder to the beaker until it is in excess.
		Ste	р 3	Separate the solution of nickel nitrate from the mixture.
		Ste	p 4	Heat the solution to obtain crystals of hydrated nickel nitrate.
	(a)	(i)	Nam	e the piece of apparatus used to measure the nitric acid in <b>Step 1</b> .
				[1]
		(ii)	-	is it <b>not</b> necessary to heat the dilute nitric acid before adding the nickel onate?
				[1]
	(b)	Hov	v wou	ald the student know when excess nickel carbonate was present in <b>Step 2</b> ?
				[1]
	(c)	Dra	w a d	iagram to show the separation method used in <b>Step 3</b> .
				[2]
	(d)			d the student make sure a good sample of crystals was obtained when carrying <b>4</b> ? Explain your answer.
				[2]
				[Total: 7]

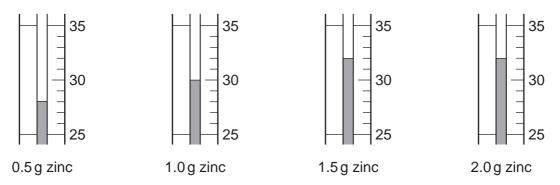
For Examiner's Use

3 Peter investigated the temperature change when 0.5 g of zinc powder was added to 50 cm<sup>3</sup> of copper sulfate solution in a beaker.

The experiment was repeated three times using different masses of zinc powder. The initial temperature of the copper sulfate solution was the same in each experiment.



The thermometer diagrams show the highest temperature reached.



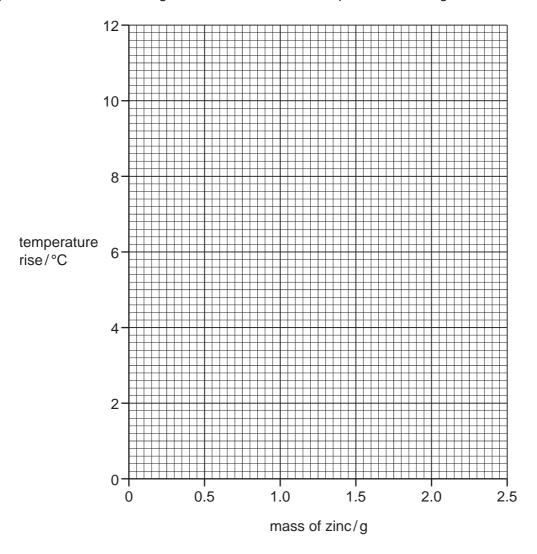
(a) Use the thermometer diagrams to complete the table of results.

#### **Table of results**

mass of zinc/g	initial temperature/°C	highest temperature/°C	temperature rise/°C
0.5	21		
1.0	21		
1.5	21		
2.0	21		

[2]

(b) Plot the results on the grid below and connect the points with straight lines.



[3]

(c) (i) Use your graph to find the mass of zinc required to produce a temperature rise of 6.0 °C. Show clearly on the grid how you obtained your answer.

	$\Gamma \cap$	٠.
· ·	1/	4

(ii) Suggest why the temperature rise was the same in the last two experiments.

I and the second se	[1]	1
	11	

(d) Sketch on the grid the graph you would expect if the experiments were repeated using the same masses of magnesium powder. [2]

[Total: 10]

**4 (a)** A student investigated the reaction between dilute hydrochloric acid and two different alkaline solutions, **F** and **G**.

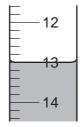
Two experiments were carried out.

#### Experiment 1

A burette was filled up to the 0.0 cm<sup>3</sup> mark with dilute hydrochloric acid.

Using a measuring cylinder, 25 cm³ of solution **F** was placed into a conical flask with a few drops of phenolphthalein indicator.

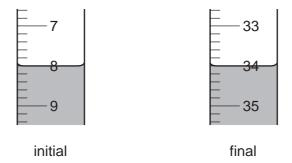
The hydrochloric acid was added to the flask until the colour of the phenolphthalein changed. Use the burette diagram to record the final volume in the table of results.



#### Experiment 2

Experiment 1 was repeated using solution G.

Use the burette diagrams to record the volumes and complete the table of results.



#### **Table of results**

	burette readings / cm <sup>3</sup>		
	experiment 1	experiment 2	
final reading			
initial reading			
difference			

[4]

	ich ion is present in all alkaline solutions?[1]
(i)	In which Experiment was the greatest volume of hydrochloric acid used?
(ii)	Compare the volumes of hydrochloric acid used in Experiments 1 and 2.
(iii)	Suggest explanations for the difference in volumes.
	[2]
	edict the volume of hydrochloric acid which would be needed to react completely with 5 cm³ of solution <b>G</b> . Explain your answer.
	[3]
(i)	
	1
(ii)	
(ii)	Suggest two improvements to reduce the sources of error in the experimental
(ii)	1
	(ii) iii)

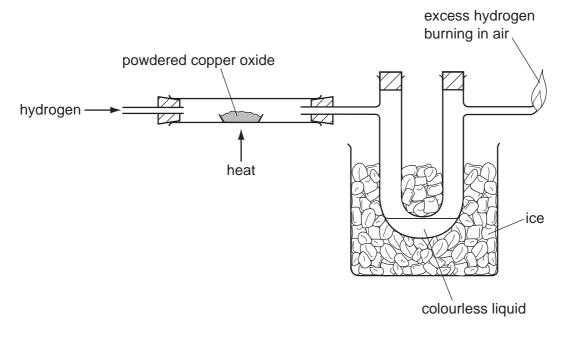
Two salts, W and X, were analysed. X was iron(II) chloride.
The tests on each salt, and some of their observations, are in the following table.
Complete the observations in the table.

tests	observations
tests on salt <b>W</b>	
(a) A little of <b>W</b> was heated in a test-tube. Any gas given off was tested with damp pH indicator paper.	•
	pungent gas evolved, pH 8-10
(b) W was dissolved in distilled water in a test-tube.	
The solution was divided into three portions in test-tubes and the following tests carried out.	
(i) To the first portion, dilute hydrochloric acid was added and then aqueous barium chloride.	white precipitate
(ii) To the second portion, dilute nitric acid was added and then aqueous silver nitrate.	no visible reaction
(iii) To the third portion, aqueous sodium hydroxide was added. The mixture was heated and any gases given off were tested with damp pH indicator paper.	pungent gas evolved, pH 8-10
tests on salt X	
(c) Appearance of salt X.	[1]
(d) Salt X was dissolved in distilled water in a test-tube. The solution was divided into two portions.	
(i) To the first portion, excess aqueous sodium hydroxide was added.	
	[2]
(ii) To the second portion, a few drops of nitric acid was added followed by aqueous silver nitrate.	[2]

(e)	Identify the gas given off in tests (a) and (b)(iii).
	[1]
(f)	What conclusions can you draw about salt <b>W</b> ?
	[3]
	[Total: 9]

**6** A student passed hydrogen over hot copper oxide using the apparatus below. Copper was formed.

For Examiner's Use



(a)	Explain why powdered copper oxide was used and not lumps of copper oxide.	
(b)	The copper oxide changed colour from black to	[1]
(c)	What caused the colourless liquid to form in the U-tube?	
		[1]
(d)	Give a chemical test that could be carried out on the colourless liquid to show presence of water.	the
	test	
	result	[2]
	[Total	: 6]

7 The label shows the substances present in a bottle of orange fruit drink.

## **ORANGE FRUIT DRINK**

Contains: orange juice, malic acid, citric acid and natural colours (carotenes)

NO ARTIFICIAL COLOURS (E NUMBERS)

(a)	(a) A piece of pH indicator paper was dipped in the drink.		
	(i)	Predict the pH value obtained.	
		[1]	
	(ii)	Why does the pH indicator paper give a more reliable result than adding Universal Indicator solution to the drink?	
		[1]	
(b)	Describe an experiment you could carry out to show that only natural colours present in the drink.		
	A space has been left if you want to draw a diagram to help you answer the question		
		[4]	
		[Total: 6]	

### **BLANK PAGE**

Permission to reproduce items where third-party owned material protected by copyright is included has been sought and cleared where possible. Every reasonable effort has been made by the publisher (UCLES) to trace copyright holders, but if any items requiring clearance have unwittingly been included the publisher will be pleased to make amends at the earliest possible opportunity.

University of Cambridge International Examinations is part of the Cambridge Assessment Group. Cambridge Assessment is the brand name of University of Cambridge Local Examinations Syndicate (UCLES), which is itself a department of the University of Cambridge.