



UNIVERSITY OF CAMBRIDGE INTERNATIONAL EXAMINATIONS International General Certificate of Secondary Education

CANDIDATE NAME						
CENTRE NUMBER				CANDIDATE NUMBER		
						_

427192362

CHEMISTRY 0620/63

Paper 6 Alternative to Practical

October/November 2011

1 hour

Candidates answer on the Question Paper.

No Additional Materials are required.

READ THESE INSTRUCTIONS FIRST

Write your Centre number, candidate number and name on all the work you hand in.

Write in dark blue or black pen.

You may use a pencil for any diagrams, graphs or rough working.

Do not use staples, paper clips, highlighters, glue or correction fluid.

DO NOT WRITE IN ANY BARCODES.

Answer **all** questions.

At the end of the examination, fasten all your work securely together.

The number of marks is given in brackets [] at the end of each question or part question.

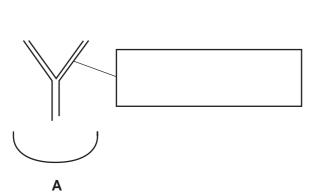
For Exam	iner's Use
1	
2	
3	
4	
5	
6	
Total	

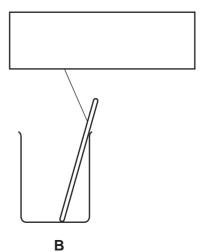
This document consists of 10 printed pages and 2 blank pages.

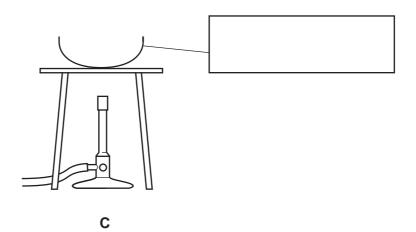


BLANK PAGE

1 Three sets of apparatus, A, B and C, are shown below.





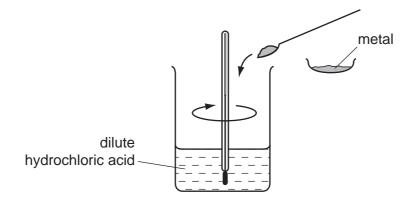


- (a) Complete the empty boxes to name the pieces of apparatus. [3]
- (b) What name is given to the separation method in A?
- **(c)** Which apparatus would be most suitable to obtain crystals from an aqueous solution of copper sulfate?

______[1]

[Total: 5]

2 A student investigated the temperature changes when metals are added to excess dilute hydrochloric acid using the apparatus shown.



The five metals used were copper, magnesium, calcium, iron and zinc.

 $0.5\,\mathrm{g}$ of each metal was added to $25\,\mathrm{cm^3}$ of hydrochloric acid and the highest temperature reached was measured.

In each experiment the initial temperature of the acid was 25 °C.

(a) Use the thermometer diagrams to record the highest temperatures in the table. Complete the table by calculating the temperature rises.

	(l	1 1 1 1 1 1 1 1 1 1 1 1 1 1 1 1 1 1 1 1 1 1 1 1 1 1 1 1 1 1 1 1 1 1 1 1 1 1 1 1 1 1 1 1 1 1 1 1 1 1 1 1 1 1 1 1 1 1 1 1 1 1 1 1 1 1 1 1 1 1 1 1 1 1 1 1 1 1 1 1 1 1 1 1 1 1 1 1 1 1 1 1 1 1 1 1 1 1 1 1 1 1 1 1 1 1 1 1 1 1 1 1 1 1 1 1 1 1 1 1 1 1 1 1 1 1 1 1 1 1 1 1 1 1 1 1 1 1 1 1 1 1 1 1 1 1 1 1 1 1 1 1 1 1 1 1 1 1 1 1 1 1 1 1 1 1 1 1 1 1 1 1 1 1 1 1 1 1 1 1 1 1 1 1 1 1 1 1 1 1 1 1 1 1 1 1 1 1 1 1 1 1 1 1 1 1 1 1 1 1 1 1 1 1 1 1 1 1 1 1 1 1 1 1 1 1 1 1 1 1 1 1 1 1 1 1 1 1 1 1 1 1 1 1 1 1 1 1 1 1 1 1 1 1 1 1 1 1 1 1 1 1 1 1 1 1 1 1 1 1 1 1 1 1 1 1 1 1 1 1 1 1 1 1 1 1 1 1 1 1 1 1 1 1 1 1 1 1 1 1 1 1 1 1 1 1 1 1 1 1 1 1 1 1 1 1 1 1 1 1 1 1 1 1 1 1 1 1 1 1 1 1 1 1 1 1 1 1 1 1 1 1 1 1 1 1 1 1 1 1 1 1 1 1 1 1 1 1 1 1 1 1 1 1 1 1 1 1 1 1 1 1 1 1 1 1 1 1 1 1 1 1 1 1 1 1 1 1 1 1 1 1 1 1 1 1 1 1 1 1 1 1 1 1 1 1 1 1 1 1.	
metals	thermometer diagrams	highest temperature/°C	temperature rise/°C
copper	30 30 25 20		
magnesium			
calcium			
iron	35 30 25		
zinc	35 30 30 25		

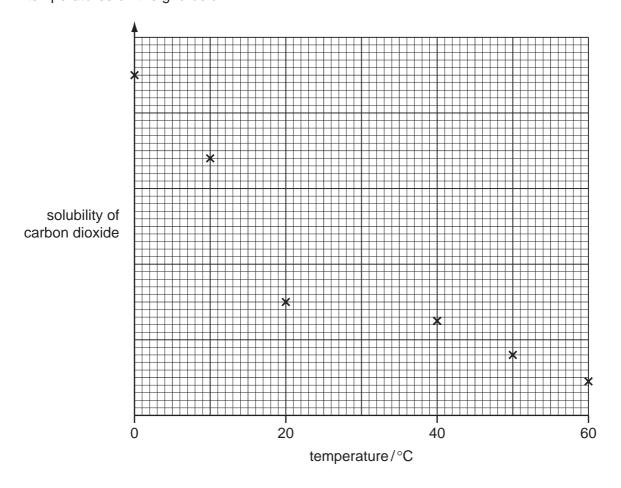
(b) Draw a labelled bar chart to show the results of the experiments.

temperature rise/°C

					ш									\perp	┸								ш								ш						
								\Box																	\perp						П		\perp				\perp
										Т			П		Т		П		П						Т				Т		П		Т			Т	Т
П	П	П			П	П	П		П	Т	Т		П	Т	Т		П		Т	П		Т		П	Т			Т	Т	П	П	Т	Т	П	П		Т
П	П	П			П	П	П		П	Т	Т	П	П	Т	Т		П	Т	Т	П		Т	П	Т	Т			Т	Т	П	П	Т	Т	Г	П	T	Т
T	П	П		П	П	П	П	П	Т	Т	Т	П	П	Т	Т	П	П	Т	Т	П	Т	Т	П	Т	Т		П	Т	Т	П	П	Т	Т	П		П	Т
	П			П	П	T	\neg	\neg			Т	П	П	\top	Т		П		Т	П		Т			Т			\top	Т		П	\neg	Т	Т	П		T
	\top	\Box		П	П	┪	\neg	\neg	\top	\top	\top	П	П	\top	T	Т	П	\top	\top	П	\top	т		\top	\top		П	\top	\top		П	\top		т	П	\top	T
	\top	\top		П	П	┪	\neg	\top	\top	\top	T	П	П	\top	T	т	П	\top	$^{+}$	П	\top	\top	П	\top	\top		П	\top	\top	П	П	\top		т	\Box	\top	7
+	\top	\vdash	+	Н	Н	7	\dashv	$^{+}$	$^{+}$	$^{+}$	+	Н	Н	$^{+}$	t	$^{+}$	\vdash	+	$^{+}$	Н	\pm	$^{+}$	H	$^{+}$	+	Н	\forall	+	+	Н	H	$^{+}$	+	$^{+}$	\vdash	\top	+
++	+	\vdash	+	Н	Н	7	\dashv	+	+	+	+	Н	Н	+	+	+	Н	+	+		+	+	Н	+	+		\forall	+	+	Н	Н	+	+	+	+	+	+
+	+	+	+	Н	Н	\dashv	\dashv	+	+	+	+	Н	Н	+	+	+	Н	+	+	Н	+	+	H	+	+	Н	+	+	+	Н	Н	+	+	+	+	+	+
+	+	+	+	Н	Н	\dashv	+	+	+	+	+	Н	Н	+	+	+	\vdash	+	+	Н	+	+	Н	+	+	Н	+	+	+	Н	Н	+	+	+	+	+	+
+	+	+	+	Н	Н	\dashv	+	+	+	+	+	Н	Н	+	+	+	Н	+	+	Н	+	+	Н	+	+	Н	Н	+	+	Н	Н	+	+	+	+	+	+
++	+	+	+	Н	Н	\dashv	+	+	+	+	+	Н	Н	+	+	+	Н	+	+	Н	+	+	Н	+	+	Н	+	+	+	Н	Н	+	+	+	\vdash	+	+
++	+	\vdash	+	Н	Н	\dashv	+	+	+	+	+	Н	Н	+	+	+	Н	+	+	Н	+	+	Н	+	+	Н	\vdash	+	+	Н	Н	+	+	⊬	\vdash	+	+
+	+	\vdash	+	\vdash	Н	-	\rightarrow	+	+	+	+	\vdash	Н	+	+	\vdash	\vdash	+	+	Н	+	+	Н	+	+	\vdash	\vdash	+	+	\vdash	Н	+	+	+	\vdash	+	+
+	\perp	\perp	\perp	\vdash	Ш	4	4	\rightarrow	\perp	+	\perp	\vdash	Н	+	\perp	\perp	Н	\perp	\perp	Н	+	+	Ш	\perp	+	\vdash	Н	+	\perp	\vdash	Н	\perp	+	-	\sqcup	\perp	4
\perp	\perp	Ш	\perp	\perp	Ш	_	4	4	\perp	\perp	\perp	\perp	Ц	\perp	┸	\perp	Ш	\perp	\perp	Ш	\perp	1	Ш	4	\perp		Ш	\perp	\perp	\perp	Ц	\perp	\perp	_	Ц	\perp	4
\perp	\perp	Ш	_	Ш	Ш	_		\perp	\perp	1	\perp	Ш	Ш	\perp	┸	\perp	Ш	\perp	\perp	Ш	\perp	\perp	Ш	\perp	\perp		Ш	\perp	\perp	\perp	Ш	\perp	\perp	_	Ц	\perp	4
\perp	\perp	Ш	_	Ш	Ш	_	_	4	4	4	\perp	Ш	Ш	4	┸	\perp	Ш	4	\perp	Ш	4	_	Ш	4	\perp	\perp	Ш	4	1	\perp	Ц	4	\perp	╙	Щ	4	4
	\perp	Ш	1	Ш	Ш	_[_[\perp	1	1	\Box	Ш		L	┖	Ш	1		\Box			\Box	_[1	\Box	Ц	_[Ц	1	1
					П	П	П		Т	Т			П	Т	Т				Т			Т							Т		П	Т	Т	П			Т
т	П	П	Т	П	П	П	Т	Т	Т	Т	Т	П	П	Т	Т	П	П	Т	Т	П	Т	Т	П	Т	Т	П	П	Т	Т	П	П	Т	Т	Т	П	Т	Т
\top	П			П	П	T	T	T	T	Т	Т	П	П	\top	Т	Т	П	\top	Т	П	\top	Т		T	Т	П	П	Т	Т	П	П	T	Т	Т	П	Т	T
\top	П			П	П	寸	╅	T	T	Т	T	П	П	\top	Т	Т	П	\top	Т	П	\top	Т		T	T	П	П	\top	Т	П	П	\top	Т	Т	П		T
	\top	\vdash	_	П	П	┪	\neg	\top	\top	\top	\top	Н	Н	\top	T	т	П	\top	$^{+}$	П	\top	$^{+}$	П	\top	\top	П	П	\top	\top	т	П	\top	\top	$^{-}$	\Box	\top	+
+	т	\vdash	+	Н	Н	7	\dashv	$^{+}$	$^{+}$	+	$^{+}$	Н	Н	$^{+}$	t	t	Н	+	+	Н	$^{+}$	$^{+}$	H	$^{+}$	+	Н	Н	$^{+}$	$^{+}$	Н	H	\top	$^{+}$	$^{+}$	H	$^{+}$	+
	т	\vdash	+	Н	Н	_	\dashv	$^{+}$	$^{+}$	+	+	Н	Н	+	+	$^{+}$	\vdash	+	+	Н	\pm	+	Н	$^{+}$	+	Н	\Box	+	+	Н	H	\pm	+	$^{-}$	\vdash	+	†
	т	\vdash	+	Н	Н	_	\dashv	$^{+}$	$^{+}$	+	+	Н	Н	+	+	$^{+}$	\vdash	+	+	Н	$^{+}$	+	Н	$^{+}$	+		\vdash	+	+	Н	H	$^{+}$	+	$^{-}$	\vdash	+	†
++	+	\vdash	+	Н	Н	+	\dashv	+	+	+	+	Н	Н	+	+	+	Н	+	+	Н	+	+	Н	+	+	Н	\forall	+	+	Н	Н	+	+	+	\forall	+	+
+	+	+	+	Н	Н	+	\dashv	+	+	+	+	Н	Н	+	+	+	\vdash	+	+	\vdash	+	+	Н	+	+	Н	+	+	+	Н	Н	+	+	+	+	+	+
+	+	+	+	Н	Н	\dashv	+	+	+	+	+	Н	Н	+	+	+	\vdash	+	+	Н	+	+	Н	+	+	Н	+	+	+	Н	Н	+	+	+	+	+	+
++	+	+	+	Н	Н	\dashv	+	+	+	+	+	Н	Н	+	+	+	Н	+	+	Н	+	+	Н	+	+	Н	+	+	+	Н	Н	+	+	+	\vdash	+	+
+	+	+	+	\vdash	Н	\dashv	+	+	+	+	+	Н	Н	+	+	+	\vdash	+	+	Н	+	+	Н	+	+	Н	\vdash	+	+	Н	Н	+	+	+	+	+	+
+	+	\vdash	+	Н	Н	\dashv	+	+	+	+	+	Н	Н	+	+	+	H	+	+	Н	+	+	Н	+	+	Н	Н	+	+	+	Н	+	+	+	\vdash	+	+
+	+	+	+	\vdash	Н	-	+	+	+	+	+	\vdash	Н	+	+	+	Н	+	+	Н	+	+	Н	+	+	\vdash	Н	+	+	\vdash	Н	+	+	+	\vdash	+	+
+	+	\vdash	+	Н	Н	-	-	+	+	+	+	Н	Н	+	+	+	Н	+	+	Н	+	+	Н	+	+	Н	Н	+	+	\vdash	Н	+	+	+	\vdash	+	+
+	+	\vdash	+	\vdash	Н	-	\dashv	\perp	+	+	+	\vdash	Н	+	+	-	\vdash	+	\perp	\sqcup	+	+	Н	+	+	\vdash	\vdash	+	+	\vdash	Н	+	+	-	\vdash	+	+
+	+	1	+	\vdash	Ш	4	4	+	+	+	+	\vdash	Н	+	+	\vdash	Н	+	+	Н	+	+	Ш	+	+	\vdash	Н	+	+	\vdash	Н	+	+	\vdash	\sqcup	+	4
++	+	\perp	+	Н	Щ	_	_	_	4	+	+	Н	Н	4	+	_	Н	4	\perp	Н	4	+	Ш	4	+	Н	Ц	+	+	\vdash	Н	_	\perp	_	Н	4	4
\perp	\perp	\perp	_	\perp	Ш	_	4	\perp	\perp	4	+	\perp	Ш	\perp	1	\perp	Ш	\perp	\perp	Ш	\perp	\perp	Ш	4	\perp	\perp	Ш	\perp	\perp	\perp	Н	\perp	\perp	\perp	Ш	\perp	4
\perp	\perp		\perp	Ш	Ш	_	_	4	4	\perp	\perp	Ш	Ш	4	\perp	\perp	Ш	\perp	\perp	Ш	4	\perp	Ш	_	\perp		Ш	\perp	\perp	\perp	Ш	4	\perp	\perp	Ш	_	4
	\perp		\perp					_	\perp	\perp	\perp		Ш	\perp	\perp		Ш	\perp	\perp	Ш	\perp	\perp		\perp	\perp			\perp	\perp		Ш		\perp	\perp	Ш		4
		Ш		L	LI						L	L	LΙ		L		Ш			LΙ		1	LĪ	[LĪ				L	Ш			L	\Box	╧	⊥
	Ш	Ш	Ш	L	Lī	J	J	⅃	⅃	ſ	T	L	LΙ	⅃	ഥ	Ľ	Ш	⊥	L	LΤ	⅃	L	L	J	ഥ	L	Ш	⅃	ഥ	L	Ш	⅃	ഥ	L	Ш	⅃	⅃
	\Box			П		T	T	T	T	Т	Т	П	П	T	Т	Г	П	T	Т	П		Т		7	Т		П	T	Т	П	П		Т	Т	П	T	T
	П			П	П	7			\top	\top	\top	П			T	П	П			П				\neg					Τ	П	П			П	T	\top	T
\top	П	\Box	\top	П	П	T	\neg	\top	\top	\top	T	П	П	\top	\top	Т	П	\top	\top	П	\top	\top		\top	\top		\Box	\top	\top		П	\top	\top		\Box	\top	T
+	\top	\vdash	\top	П	П	7	\dashv	\forall	†	\top	\top	П	Н	$^{+}$	†	т	П	+	†	П	$^{+}$	\top		†	\top		\Box	$^{+}$	†	П	П	\top	\top	\top	\forall	$^{+}$	+
+	\top	\vdash	$^{+}$	Н	Н	\dashv	7	$^{+}$	$^{+}$	$^{+}$	\top	Н	Н	$^{+}$	$^{+}$	т	Н	$^{+}$	$^{+}$	Н	$^{+}$	$^{+}$	Н	$^{+}$	$^{+}$	Н	\vdash	$^{+}$	$^{+}$	Н	H	\top	$^{+}$	†	\forall	$^{+}$	+
	_	_		_	_	_	_	_	_	_	_	_	_	_	_	_	_	_	_	_	_	_	_	_	_		_	_	_	_	_	_	_	_	_	_	_

 3 The solubility of carbon dioxide gas in water varies with temperature.

A student used a data book to plot the solubility of carbon dioxide in water at different temperatures on the grid below.



(a)	Draw a smooth curve through the points.	Ľ,
(b)	Which point appears to have been incorrectly plotted?	
		[1]
(c)	What is the effect of increasing the temperature on the solubility of carbon dioxide water?	in
		[1]

(d) Nitrogen is less soluble in water than carbon dioxide. On the grid, sketch a graph to represent the solubility of nitrogen. [1]

[Total: 4]

Question 4 starts on the next page.

4 A student investigated the reaction between dilute sulfuric acid and three aqueous solutions of sodium hydroxide of different concentrations, labelled **A**, **B** and **C**.

Three experiments were carried out.

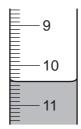
Experiment 1

A burette was filled up to the 0.0 cm³ mark with dilute sulfuric acid.

Using a measuring cylinder, 20 cm³ of solution **A** was poured into a conical flask with a few drops of phenolphthalein indicator.

The sulfuric acid was added to the flask, until the colour of the phenolphthalein changed.

(a) Use the burette diagram to record the final volume in the table.

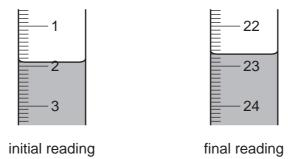


final reading

Experiment 2

Experiment 1 was repeated using solution B.

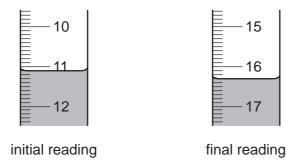
(b) Use the burette diagrams to record the volumes in the table.



Experiment 3

Experiment 2 was repeated using solution C instead of solution B.

(c) Use the burette diagrams to record the volumes in the table and complete the table.



	bu	rette readings/c	m³
	experiment 1	experiment 2	experiment 3
final reading			
initial reading			
difference			

[4]

(d)	What permanent colour change was observed after the sulfuric acid was added to the flask?
	from to
(e)	What type of chemical reaction occurs when sulfuric acid reacts with sodium hydroxide?
	[1]
(f)	(i) Complete the sentences below.
	Aqueous sodium hydroxide labelled needed the smallest volume of sulfuric acid to change the colour of the phenolphthalein.
	Aqueous sodium hydroxide labelled needed the largest volume of sulfuric acid to change the colour of the phenolphthalein. [1]
	(ii) The order of concentration of the solutions of sodium hydroxide is
	least concentrated — most concentrated
	[2]
(g)	Compare the volumes of sulfuric acid used in Experiments 1 and 2.
	[1]
(h)	If Experiment 3 was repeated using 40 cm³ of solution C , what volume of sulfuric acid would be used?
	[2]
(i)	What would be a more accurate method of measuring the volume of the aqueous sodium hydroxide?
	[1]

For Examiner's Use


[Total: 19]

(j)	What would be the effect on the results if the solutions of sodium hydroxide were warmed before adding the sulfuric acid? Give a reason for your answer.
	effect on results
	reason[2]
(k)	Suggest a different method of finding the order of concentrations of the solutions of sodium hydroxide.
	[3]

Two different salts, D and E, were analysed.
 D was an aqueous solution of iron(III) chloride and E was a solid.
 The tests on the salts and some of the observations are in the following table.
 Complete the observations in the table.

tests	observations
(a) (i) Appearance of solution D.	[1]
(ii) Appearance of solid E.	white crystals
tests on solution D	
(b) The solution was divided into four equal portions in test-tubes, and the following tests carried out.	
(i) Dilute hydrochloric acid was added to the first portion of the solution and then aqueous barium chloride.	[1]
(ii) Dilute nitric acid was added to the second portion and then aqueous silver nitrate.	[2]
(iii) An excess of aqueous sodium hydroxide was added to the third portion of the solution.	[2]
(iv) An excess of aqueous ammonia was added to the fourth portion.	[1]
tests on solid E	
(c) (i) Solid E was heated in a test-tube. The gas given off was tested.	limewater turned milky
(ii) Dilute nitric acid was added to solid E in a test-tube.	rapid effervescence, limewater turned milky
(d) Identify the gas given off in tests (c)(i) a	and (c)(ii) .
(e) What conclusions can you draw about	solid E ?
	[2]
	[Z] ITotal: 10]

6 The label on an aerosol can of Kleen Air air freshener is shown.



(a)	What is meant by the term solvent?
	[1]
(b)	What does the hazard sign indicate?
	[1]
(c)	What method could be used to obtain ethanol (boiling point 78 °C) from a mixture of ethanol and propanone (boiling point 56 °C)?
	[1]
(d)	Describe an experiment to investigate the number of coloured substances present in a sample of the lemon oil obtained from Kleen Air.
	[4]
	[Total: 7]

Permission to reproduce items where third-party owned material protected by copyright is included has been sought and cleared where possible. Every reasonable effort has been made by the publisher (UCLES) to trace copyright holders, but if any items requiring clearance have unwittingly been included the publisher will be pleased to make amends at the earliest possible opportunity.

University of Cambridge International Examinations is part of the Cambridge Assessment Group. Cambridge Assessment is the brand name of University of Cambridge Local Examinations Syndicate (UCLES), which is itself a department of the University of Cambridge.